

Event 9 **Skate the Zoo** July 26, 2025



2025 Michigan Compete USA Series Competition Mission Statement

To give our skaters a chance to develop their Learn to Skate USA basic skills in a fun competitive environment. During the competition season skaters will have the chance to compete at different clubs and arenas earning points for a final standing. A skater may participate in either Free skating and/or Compulsory/Element events in any of the Michigan Compete USA Series Competitions to be eligible for accumulating points. Awards will be presented to skaters with the highest point totals. These awards will take place on the ice at the Midland Competition – November 8, 2025.

Series Point System

Program with Music [Free skate] and Compulsory/Element events in each of the Series Competitions will be eligible for accumulating points. Each event will have a maximum of 6 skaters. Scoring for the final award will be as follows:

> 1st Place – 6 points 4th Place – 3 points

2nd Place – 5 points 5th Place – 2 points

3rd Place – 4 points 6th Place

Skaters must participate in at least 3 of the 14 series events to be eligible to win an award with an overall placement at the finale. Skaters receive bonus points for moving up a level during the course of the series season [bonus points only awarded once each season]. Events eligible for a series finale award are: Element [Snowplow Sam thru Aspire 2 & Basic Programs w/Music Events - Learn to Skate Curriculum [Snowplow Sam thru Aspire 1-4]

In the event of tied total points, all skaters tied for a place will be awarded a medal, no ties will be broken. Points are accumulated for Element/Compulsory and Program with Music [Free skate] events separately. Medals will be awarded [1-3 Place] in each level as highlighted in each announcement. Beyond the Basic will NOT be counted in the Program with Music [Free skate] and Elements/Compulsory Program Series for this 2025 season. Spins, Dance, Pairs, Theatre on Ice, Synchronized Teams, and Showcase Events will NOT be counted for this 2025 season. At the end of the 2025 Series Season any skaters who moved up a level will be awarded 6 bonus points [6 points only whether they move up one level or more]. All points follow the skater throughout the year.

Please Note: The Michigan Compete USA Series is sponsored equally by all the participating ice rinks and/or U.S. Figure Skating members clubs. Competition announcements will be available on www.sk8stuff.com. Each competition will have its own entry forms and specific rules. Please make sure to read the entire announcement for each competition.



2025 Michigan Compete USA Series - Like us on **T** APPROVAL CODE: 36197

<u>17th Michigan Compete USA Series [formerly Basic Skills Series]</u> – Hosted by the following:

Event 1 Onyx-Suburban B/S	Event 2 Mountain Town Classic	Event 3 Tuxedo Invitational
Challenge	March 8, 2025	March 22, 2025
February 1, 2025	Entry Deadline – February 22, 2025	Entry Deadline – March 7, 2025
Entry Deadline – January 17, 2025	Martin Ice Arena	Slater Family Ice Arena
Suburban Ice Macomb	Mt Pleasant MI	Bowling Green, OH
Macomb, MI	Contact: Ginni Phillips	Contact: Merissa Rojas
Contact Jeanette Daskas	Phone: 989-560-3871	Phone: 419-345-0766
Phone: 248-917-9544	gpsk8r@gmail.com	Bgsk8testcompchair@gmail.com
jendaskas@aol.com		
Event 4 Arctic Basic Skills	Event 5 Iceland Spring Fling	Event 6-Bobbie Stoermer Skills/ &
April 6, 2025	May 4, 2025	Showcase Competition
Entry Deadline – March 21, 2025	Entry Deadline – April 19, 2025	June 7, 2025
Arctic Edge Ice Arena	ServPro Sports Complex	Entry Deadline - May 24, 2025
Canton, MI	[formerly Iceland Arenas]	Biggby Coffee Ice Cube
Contact Stephen Scanio	Flint, MI	Ann Arbor, MI
Phone: 248-635-4541	Contact Cristy Bosley	Contact: Craig Forsyth
stephenscanio@hotmail.com	Phone: 810-814-1081	Phone: 734-213-6768
	Chix44ever44@gmail.com	aafsc.officemanager@gmail.com
Event 7 Summer Swizzle	Event 8 Skate the Shores	Event 9 Skate the Zoo
June 14, 2025	July 19, 2025	July 26, 2025
Entry Deadline – May 30, 2025	Entry Deadline - June 28, 2025	Entry Deadline – July 11, 2025
Farmington Hills Ice Arena	St Clair Shores Civic Arena	Wings West
Farmington Hills, MI	St Clair Shores, MI	Kalamazoo, MI
Contact: Janelle Woodruff	Contact Lindsay O'Donoghue	Contact: Mia Jawor
Phone: 248-613-8122	odonoghuelindsay@gmail.com	Phone: 708-752-1115
summerswizzle@fhfsc.org		<u>miajawor@gmail.com</u>
Event 10 Summer Chill Basic Skills	Event 11 Skate the Grand	Event 12 Skate the Lakeshore
August 2, 2025	August 9, 2025	September 13, 2025
Entry Deadline – July 18, 2025	Entry Deadline – July 25, 2025	Entry Deadline August 29, 2025
Novi Ice Arena	Patterson Ice Center	Griff's Ice House West
Novi, MI	Grand Rapids, MI	Holland MI
Contact: Laura Paredes	Contact: Wendi Vogel	Contact: Jacqueline Alimpich
lamarlau@hotmail.com	vogelwendi@gmail.com	Phone: 517-518-1210
		<u>coach.jay@lefsc.org</u>
Event 13 Skate the Gate	Event 14 Skate Midland	SERIES AWARDS
October 5, 2025	November 8, 2025	
Entry Deadline–September 13,	Entry Deadline – October 24, 2025	CEREMONY
2025	Midland Civic Arena	AT THE MIDLAND
Southgate Civic Arena	Midland MI	
Southgate MI	Contact Karen Boswell	COMPETITION
Contact: Jackie Timm	Phone: 989-751-6603	
Phone: 734-771-7247	Kboswell99@gmail.com	
<u>ms.j.timm@gmail.com</u>		







Event 9 Skate the Zoo – Compete USA Competition Hosted by Greater Kalamazoo Skating Association Wings West • 5076 Sports Dr. • Kalamazoo, MI 49009 269-720-6370 • https://skatekalamazoo.org July 26, 2025 Entry Deadline – July 11, 2025

The Skate the Zoo, sponsored by the Greater Kalamazoo Skating Association will be held at Wings West on July 26, 2025. The ice surface measures 200 x 85 feet. This is a United State Figure Skating approved Basic Skills Competition. The approvals will be posted on the official competition bulletin board. Questions regarding this competition should be direct to Mia Jawor, miajawor@gmail.com or 708-752-1115. Email communications are preferred.

Mission Statement – The purpose of this competition is to promote a fun, introductory, competitive experience for the beginning skater.

Eligibility - The Competition **is** open to ALL skaters who are current eligible [ER 100] members of either the Basic Skills Program and/or full members of US Figure Skating. To be eligible skater must have submitted a membership application or be a member in good standing. Members of other organizations are eligible to compete but must be registered with the host Basic Skills Program/Club or any other Basic Skills Program/Club. Eligibility will be based on skill level as of closing date of entries. All Snowplow Sam and Basic 1-6 skaters must skate at highest level passed or one level higher. NO official US Figure Skating tests may have been passed including MIF or individual dances. For the Aspire1-4, Excel, Well Balanced, and Adult levels eligibility will be based only upon highest free skate test level passed. Moves in the Field test level will not determine skater's competitive level. Skaters may skate at highest level passed OR one level higher, but not both levels in the same event during the same competition. Skaters may not compete at more than one level in the same type of event at the same competition

Rules – The competition will be conducted under the rules set forth by the US Figure Skating Learn to Skate USA "Compete USA Competition Manual" program.

Entry Fees – The first event is \$60, each additional event after that is \$20. All entries must be submitted online no later than July 11th. Submitting a payment online is the event's preferred payment method. The next page has instructions on how pay online. Late entries will be at the discretion of the LOC. Entry fees are per person, U.S. dollars. A link to register, pay online, and upload a payment receipt will be supplied on www.sk8stuff.com.

If the registrant's preferable method is to mail in a form and check. Entry forms must be filled out LEGIBLY and completely and mailed with a check made payable to **GKSA** postmarked no later than **July 3rd** to:

Greater Kalamazoo Skating Association 5076 Sports Dr. Box 3 Kalamazoo, MI 49009 *There will be a \$35 fee for returned checks.

Awards – <u>All competitors will receive a medal.</u> All events are final rounds. ALL awards will be made at appropriate times throughout the competition. A podium will be available for group and individual photos.

Registration – The registration table will be open 1 hour before the competition begins. Skaters will not be allowed to compete until they have registered. *Please register at least one hour before your competition time.*

Schedule of Events - Schedule will be posted on the Internet at the Figure Skater's Website - www.sk8stuff.com

Music - A music upload link for programs with music will be supplied on <u>www.sk8stuff.com</u>. Music must be submitted by **July 18th**. If there are any technical difficulties submitting music, please send music to Mia at <u>miajawor@gmail.com</u> by **July 18th**. Competitors must have a digital recording at rink side to be used in case of technical difficulties.

Practice Ice – Practice ice is available in 20 minutes sessions at \$10 per session. You may register for practice ice when you pay for your event. Registrants who pre-purchase practice ice may choose sessions before registrants who do not pre-purchase practice ice will be able to purchase sessions the day of competition. Cash only will be accepted the day of.

3





Online Payment Instructions

The registrant will need to correct the quantity for each item on Stripe to match their registration fee on their payment coupon on Sk8stuff. This page will go over on how to do that.

Step 1

Click on "Credit Card Payment Link".

Forms and Do	ocuments
Forms	Announcement and Forms
MUSIC	Music Upload Link
PAYMENT	Credit Card Payment Link

Step 2

After clicking the link, this window will open. If this does not match the number of first events, additional event(s) and practice ice your skater plans on doing, then you will need to change the quantity for each item.

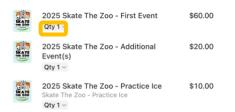
■●● □ = < >:	38	à lug ettes per		由 + 1
Pi linte des jus	operates and the spacetype at the		Conter Internation Desired Association	
	2 Dinater Kalamacan Diating Association		4 Pay HT O link	
(\$90.00		O pay and a say	
	2025 Guess The Zoo - First Event	896.00	Prymert method	
	2023 State The Zoo - Additional Event(a) 09/11	\$26.00	· = c++ ·· ••	
	2025 State The 2os - Practice her inter Process - Practice her Optic	\$10.00		
			C ≜ test (Mett)	
			Save my tole for 1-click sheeleds with 1,00 Servers (or a to Porter Alaments Stating Jacobian and exception (3% is amplet)	
			R. 000 105-005	
			14	
			Ry childreng File: yes, support to the U.2-4. Spectra and Private Pathon	
			Property aligne Server Private	

Step 3 Click on "Qty 1" under "First Event"

Greater Kalamazoo Skating Association

Pay Greater Kalamazoo Skating Association

\$90.00

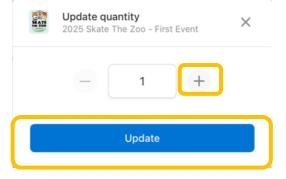






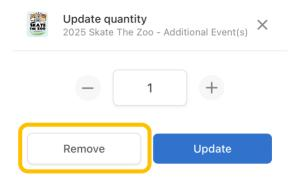
Step 4

Change the quantity by clicking on the "+" and click on "update". Clicking on "update" will regenerate your new total amount.



Step 5

This step is the same for changing the quantity amount for **additional event(s)** and **practice ice**. Change the quantity by clicking on the "+" or "-". Clicking on "*update*" will regenerate your new total amount. Clicking on "*remove*" will remove the event from your bill and regenerate your new total amount.



Step 6

Fill out the right side of the page, click on "pay", and take a screenshot of your receipt.

	reator Kaleriaccio Diating Association		Pay Pay with O link
	0.00	e:	D (s) yields only fixed
ŝ	2025 Dam Yee Don - Key Event (Do 7)	860.05	Feyneri method
fa.	2025 Skate The Zien - Additional Event(s) Reg T :	\$25.00	C 🖬 Carlo — 🎫 🗃
-	2005 Sale The Doc -Fractice to their the doc -Australia Sign ()	816.00	ar stree Cosh Age Tay Cosh Age Tay ar
			 Item vay with for 1 offst detended with loss increasing any set therein detended thereing beautiful and a detended of the increasing detended of a detended of the increasing Registration (2014)
			814 74

Step 7 Upload your receipt on Sk8stuff.

Step 8 Online payment complete ©





SNOWPLOW SAM – BASIC 6 ELEMENTS

- Each skater will perform each element when directed by a judge/referee. Judge/referee directed example: all skaters perform first element before moving on to the next and so on, or each skater performs all the required elements before moving on to the next skater.
- To be skated on 1/3 to 1/2 ice (determined by the LOC)
- No music
- Divide Snowplow Sam skaters by level (1-4), if registrations warrant

LEVEL	TIME	SKATING RULES/STANDARDS
SNOWPLOW SAM	1:00 max	 March followed by a two-foot glide and dip Forward swizzles, 2-3 in a row Forward snowplow stop Backward wiggles, 2-6 in a row
BASIC 1	1:00 max	 Forward two-foot glide and dip Forward swizzles, 6-8 in a row Beginning snowplow stop on one or two feet Backward wiggles, 6-8 in a row
BASIC 2	1:00 max	 Forward one-foot glide (no variations), either foot Scooter pushes, 2-3 each foot Moving snowplow stop Two-foot turn in place, forward to backward Backward swizzles, 6-8 in a row
BASIC 3	1:00 max	 Beginning forward stroking showing correct use of blade Forward half-swizzle pumps on a circle, either clockwise or counterclockwise, 4- 6 consecutive Forward slalom Moving forward to backward two-foot turn on a circle Beginning backward one-foot glide, either foot
BASIC 4	1:00 max	 Forward outside edge on a circle, clockwise or counterclockwise Forward crossovers, clockwise and counterclockwise, 4-6 consecutive Backward half-swizzle pumps on a circle, either clockwise or counterclockwise, 4-6 consecutive Backward one-foot glides (no variations), right and left Beginning two-foot spin, maximum 4 revolutions
BASIC 5	1:00 max	 Backward outside edge on a circle, clockwise or counterclockwise Backward crossovers, clockwise and counterclockwise, 4-6 consecutive Forward outside three-turn, right and left Advanced two-foot spin, minimum 4 revolutions Hockey stop
BASIC 6	1:00 max	 Forward inside three-turn, right and left Mohawk, right to left and left to right Bunny hop Basic forward spiral on a straight line (no variations), right or left Beginning one-foot spin, maximum 3 revolutions, optional free leg and entry position T-stop, right or left





<u>Events listed on this page ARE ELIGIBLE for Michigan Compete with Us Series Points</u> SNOWPLOW SAM – BASIC 6 PROGRAM WITH MUSIC

Format: The skating order of the required elements is optional. The elements are not restricted as to the number of times the element is executed or length of glides, number of revolutions, etc., unless otherwise specified.

- To be skated on full ice with music.
- The skater may use elements from a previous level.
- A 0.2 deduction will be taken for each element performed from a higher level. Bonus skills from the same level or below are allowed but will not be judged elements.
- Divide Snowplow Sam skaters by level (1-4), if registrations warrant

LEVEL	TIME	SKATING RULES/STANDARDS
SNOWPLOW SAM	1:10 max	 March followed by a two-foot glide and dip Forward swizzles, 2-3 in a row Forward snowplow stop Backward wiggles, 2-6 in a row
BASIC 1	1:10 max	 Forward two-foot glide and dip Forward swizzles, 6-8 in a row Beginning snowplow stop on one or two feet Backward wiggles, 6-8 in a row
BASIC 2	1:10 max	 Forward one-foot glide (no variations), either foot Scooter pushes, right and left foot, 2-3 each foot Moving snowplow stop Two-foot turn in place, forward to backward Backward swizzles, 6-8 in a row
BASIC 3	1:10 max	 Beginning forward stroking showing correct use of blade Forward half-swizzle pumps on a circle, either clockwise or counterclockwise, 4-6 consecutive Forward slalom Moving forward to backward two-foot turn on a circle Beginning backward one-foot glide, either foot
BASIC 4	1:10 max	 Forward outside edge on a circle, clockwise or counterclockwise Forward crossovers, clockwise and counterclockwise, 4-6 consecutive Backward half-swizzle pumps on a circle, either clockwise or counterclockwise, 4-6 consecutive Backward one-foot glides (no variations), right and left Beginning two-foot spin, maximum 4 revolutions
BASIC 5	1:10 max	 Backward outside edge on a circle, clockwise or counterclockwise Backward crossovers, clockwise and counterclockwise, 4-6 consecutive Forward outside three-turn, right and left Advanced two-foot spin, minimum 4 revolutions Hockey stop
BASIC 6	1:10 max	 Forward inside three-turn, right and left Mohawk, right to left and left to right Bunny hop Basic forward spiral on a straight line (no variations), right or left Beginning one-foot spin, maximum 3 revolutions, optional free leg and entry position T-stop, right or left





ATHLETE DEVELOPMENT - COMPULSORY CHALLENGE

- 1. Levels 1-4 will be skated on half ice
- 2. Elements may be performed only once.
- 3. The skater may include connecting steps between the required elements.
- 4. Music is not allowed
- 5. If using IJS, please see page 2 for spin calling clarifications.
- 6. Applicable deductions:
 - a. Time Violations 1. IJS for up to every 5 seconds in excess = $-0.25 \ 2.6.0$ for up to every 10 seconds in excess = $0.1 \ b.$ Fall Deductions: 1. IJS for each fall = $-0.25 \ 2.6.0$ for each fall = $-0.1 \ c.$

<u>Athletic Development Levels 1 and 2 ARE ELIGIBLE for</u> <u>Michigan Compete with Us Series Points</u>

LEVEL	SOLO JUMP	JUMP COMBINATION/SEQUENCE	SPIN	CHOREO/ STEP SEQUENCE
Level 1 1:15 max	• Half Flip or • Half Lutz	• Waltz Jump + Waltz Jump + SEQ	 Forward One-Foot Upright Spin No flying entry No change of foot Min. 3 revs. 	 Spiral on Both Legs No Variations Forward (FSpr1) or Backwards (BSpr1) Leg must be hip level or higher for min 3 secs
Level 2 1:15 max	 Single Salchow or Single Toe Loop 	• Waltz Jump + Single Toe Loop	• Forward Sit Spin o No flying entry o No change of foot o Min. 3 revs	 Choreographic Sequence (pChSq) that must be one spiral with variation and one of the following: o Split Jump o Stag Jump o Falling Leaf
	<u>Athlete De</u>	evelopment Levels 3 and 4 Michigan Compete with U		<u>LE for</u>
	1			
LEVEL	SOLO JUMP	JUMP COMBINATION/SEQUENCE	SPIN	CHOREO STEP SEQUENCE
Level 3 1:15 max	• Single Loop	Choice of one of the following options: • Single Flip + Single Toe Loop • Single Lutz + Single Toe Loop • Single Flip + Single Loop • Single Lutz + Single Loop	• Forward Camel Spin o No flying entry o No change of foot o Min. 3 revs	Choreographic Sequence (pChSq) o Must be 2 different skating movements and clearly visible
Level 4 1:15 max	Double Salchow or Double Toe Loop	Choice of one of the following options: • Single Axel + Single Toe Loop • Single Axel + Single Loop	 Combination Spin No flying entry No change of foot Min. 6 revs. total 	Choreographic Sequence (pChSq) o Must be 2 different skating movements



and clearly visible

<u>Events listed on this page ARE ELIGIBLE for</u> <u>Michigan Compete with Us Series Points</u>

Movimum 2 anim	Maximum 4 Converses
-	Maximum 1 Sequence:
	Choreographic Step
	Sequence [ChSt] • ½ of the ice
[optional free loot]	• 72 OI the ice
-	Maximum 1 Sequence:
•	Choreographic Step
-	Sequence [ChSt]
	1/2 of the ice
 Sit spin 	
Maximum 2 spin:	Maximum 1 Sequence:
	Choreographic Step
	Sequence [ChSt]
	$\frac{1}{2}$ of the ice
, ,	
•	
Camel Spin	
	Maximum 1 Sequence:
	Choreographic Step
•	Sequence [ChSt]
	1/2 of the ice
from Aspire 1, 2 & 3	
Snine	
•	
All levels	
•	ons
All levels	ons
All levels *Minimum 3 revolutio *No flying entry	
All levels *Minimum 3 revolutio *No flying entry *A spin may not be re	epeated
All levels *Minimum 3 revolutio *No flying entry *A spin may not be r *Basic positions only	epeated
All levels *Minimum 3 revolution *No flying entry *A spin may not be read *Basic positions only Aspire 3 & 4	epeated
All levels *Minimum 3 revolution *No flying entry *A spin may not be revolution *Basic positions only Aspire 3 & 4 *One spin must be the	epeated ne required spin
All levels *Minimum 3 revolution *No flying entry *A spin may not be read *Basic positions only Aspire 3 & 4	epeated , ne required spin
All levels *Minimum 3 revolution *No flying entry *A spin may not be read *Basic positions only Aspire 3 & 4 *One spin must be the *Second spin must aread	epeated ne required spin
All levels *Minimum 3 revolution *No flying entry *A spin may not be revolution *Basic positions only Aspire 3 & 4 *One spin must be the *Second spin must and Step Sequence:	epeated ne required spin
All levels *Minimum 3 revolution *No flying entry *A spin may not be revolution *Basic positions only Aspire 3 & 4 *One spin must be the *Second spin must and Step Sequence: All Levels	epeated ne required spin spin in one position
All levels *Minimum 3 revolution *No flying entry *A spin may not be revealed *Basic positions only Aspire 3 & 4 *One spin must be the *Second spin must and Step Sequence: All Levels *Jumps may be inclu	epeated ne required spin spin in one position ided
All levels *Minimum 3 revolution *No flying entry *A spin may not be revealed *Basic positions only Aspire 3 & 4 *One spin must be the *Second spin must and Step Sequence: All Levels *Jumps may be incluse *MIF & spiral sequence	epeated ne required spin spin in one position ided nces, arabesques, sprea
All levels *Minimum 3 revolution *No flying entry *A spin may not be revolution *Basic positions only Aspire 3 & 4 *One spin must be the *Second spin must be the *Sec	epeated ne required spin spin in one position ided nces, arabesques, sprea ilt Jumps etc. allowed bu
All levels *Minimum 3 revolution *No flying entry *A spin may not be revealed *Basic positions only Aspire 3 & 4 *One spin must be the *Second spin must and Step Sequence: All Levels *Jumps may be incluse *MIF & spiral sequence	epeated ne required spin spin in one position ided nces, arabesques, sprea ilt Jumps etc. allowed bu
	 Maximum 2 spin: Two-foot spin Forward 1 foot spin [optional free foot] Maximum 2 spin: Any spin from Aspire 1 Back upright spin Sit spin Maximum 2 spin: Required – Forward upright to back upright spin from Aspire 1 & 2; Camel Spin Maximum 2 spin: Required – Forward upright to back upright spin combo Permitted: Any spin from Aspire 1 & 2; Camel Spin Maximum 2 spin: Required – Forward camel to sit spin combo Permitted: Any spin from Aspire 1, 2 & 3





f

SPECIAL OLYMPICS EVENTS ARE ELIGIBLE FOR MICHIGAN COMPETE WITH US SERIES POINTS

SPECIAL OLYMPICS BADGE 1-12

Competition hosts can use the skills listed below to create either an elements event or program event for Special Olympics competitors. If doing a program, music can be used and will be 1:10 max.

Badge 1

- A. Stand unassisted for five seconds
- B. Sit on ice or fall and stand up unassisted
- C. Knee dip standing still unassisted
- D. March forward ten steps assisted

Badge 2

- A. March forward ten steps unassisted
- B. Swizzles, standing still: three repetitions
- C. Backward wiggle or march assisted
- D. Two-foot glide forward for distance of at least length of body

Badge 3

- A. Backward wiggle or march
- B. Five forward swizzles covering at least ten feet
- C. Forward skating across the rink
- D. Forward gliding dip covering at least length of body: left and right

Badge 4

- A. Backward two-foot glide covering at least length of body
- B. Two-foot jump in place
- C. One foot snowplow stop: left and right
- D. Forward one foot glide covering at least length of body: left and right

Badge 5

- **A.** Forward stroking across rink
- **B.** Five backward swizzles covering at least ten feet
- C. Forward two-foot curves left and right across rink
- **D.** Two-foot turn front to back, on the spot

Badge 6

- A. Gliding forward to backward two-foot turn
- B. Five consecutive forward one-foot swizzles on circle: left and right
- C. Backward one foot glide length of body: left and right
- **D.** Forward pivot

Badge 7

- A. Backward stroking across the rink
- B. Gliding backward to forward two-foot turn
- C. T-stop left or right
- D. Forward two foot turn on a circle: left and right

Badge 8

- A. Five consecutive forward crossovers: left and riaht
- B. Forward outside edge: left and right
- Five consecutive backward 1/2 swizzles on a C. circle: left and right
- **D.** Two-foot spin

Badge 9

- A. Forward outside 3 turn: left and right
- **B.** Forward inside edge: left and right
- Forward lunge or shoot the duck at any depth C.
- **D.** Bunny hop

Badge 10

- A. Forward inside three-turn: left and right
- B. Five consecutive backward crossovers: left and right
- C. Hockey stop
- D. Forward spiral three times length of body

Badge 11

- A. Consecutive forward outside edges: minimum of two on each foot
- B. Consecutive forward inside edges: minimum of two on each foot
- Forward inside Mohawk: left and right C.
- D. Consecutive backward outside edges: minimum of two on each foot
- E. Consecutive backward inside edges: minimum of two on each foot

Badge 12

- A. Waltz jump
- **B.** One foot spin: minimum of three revolutions
- Forward crossover, inside Mohawk, backward C. crossover, step forward: step sequence should be repeated clockwise and counter clockwise
- **D.** Combination of three moves chosen from badges 9-12





<u>EVENTS LISTED ON THIS PAGE ARE NOT ELIGIBLE FOR</u> <u>Michigan Compete with Us Series Points</u>

EXCEL FREE SKATE

- Skaters may not enter both a Well-Balanced Free Skate event and an Excel Free Skate event at the same competition
- Skaters will skate to the music of their choice
- Level determined by highest Free Skate test passed. Skater may compete at that level or one level higher

EXCEL PRE-PRELIMINARY – 1:40 MAX

<u>Must not</u> have passed higher than U.S. Figure Skating pre- preliminary free skate test - * **means required element** Learn to Skate USA membership OR full U.S. Figure Skating membership required

 Maximum 5 jump elements: All single jumps allowed, except for the Axel o No single Axels, double, or higher jumps allowed o Maximum of two of any of the same jump, may be as solo jumps or part of jump combinations/sequence Max 2 jump combinations, or 1 jump combination and 1 jump sequence o Jump combinations and jump sequences are limited to two jumps except that one jump combination or one jump sequence may include three jumps o A jump sequence consists of two or three jumps in which the second and/or the third jump is a waltz jump with a direct step from the landing curve of the first/second jump 	Maximum 2 spins: • One spin must be in a single position with no change of foot* o No flying entry o Minimum 3 revolutions • One spin may be either a single position spin with no change of foot or a combination spin with or without a change of foot o No flying entry • Spins must be of a different character Max Level: 1	Maximum 1 Sequence: One Choreographic Sequence (pChSq) o Must be clearly visible
---	--	---

EXCEL PRELIMINARY – 2:00 +/- 10 SECONDS

<u>Must not</u> have passed higher than U.S. Figure Skating preliminary free skate test - * **means required element** Learn to Skate USA membership <u>OR</u> full U.S. Figure Skating membership required

 Maximum 5 jump elements: All single jumps allowed, except for the Axel o No single Axels, double, or higher jumps allowed o Maximum of two of any of the same jump, may be as solo jumps or part of jump combinations/sequence Max 2 jump combinations, or 1 jump combination and 1 jump sequence o Jump combinations and jump sequences are limited to two jumps except that one jump combination or one jump sequence may include three jumps o A jump sequence consists of two or three jumps in which the second and/or the third jump is a waltz jump with a direct step from the landing curve of the first/second jump into the take-off curve of the 	Maximum 2 spins: • One spin must be a camel or layback spin with no change of foot and no change of position* o No flying entry o Minimum 3 revolutions • 1 spin combination, with or without change of foot* o Minimum 6 revolutions o No flying entry Max Level: 1	Maximum 1 Sequence: One Choreographic Sequence (pChSq) o Must be clearly visible
waltz jump		





<u>EVENTS LISTED ON THIS PAGE ARE NOT ELIGIBLE FOR</u> <u>Michigan Compete with Us Series Points</u>

WELL-BALANCED FREE SKATE

- Skaters may not enter both a well-balanced free skate event and an excel free skate event at the same competition
- Skaters will skate to the music of their choice
- Level will be determined by the highest free skate test passed; skaters may compete at the highest level they have passed or skate up one level higher.

PRE-PRELIMINARY — 1:40 MAX

JUMPS	SPINS	STEP SEQUENCES
 Max 5 Jump Elements All single jumps, including single Axel, allowed No double, triple or quadruple jumps allowed Axel may be repeated once as a solo jump or part of a jump sequence or combination (maximum of 2 single Axels) Number of single jumps is not limited provided the maximum number of jump elements allowed is not exceeded Max 2 jump combinations or jump sequences Jump combinations limited to 2 jumps except that one 3-jump combination with a maximum of 3 single jumps is allowed Jump sequence is any listed jump immediately followed by an Axel-type jump 	Max 2 Spins – Max Level 1 Spins must have different codes Minimum 3 revolutions Spins may change feet Spins may start with a flying entry • One spin MUST be a spin in ONE position • One spin MAY change positions If two one-position spins are performed, they must be executed in different basic positions.	Max 1 Choreographic Sequence (pChSq) • Consists of at least 2 different movements (spirals, spread eagles, unlisted jumps, etc) • Steps and turns may be used to link the movements together. • The pattern is NOT restricted, but the sequence MUST be clearly visible. • Listed elements (jumps and spins) are not permitted in the pChSq

PRELIMINARY — 2:00 +/- 10 SECONDS

JUMPS	SPINS	STEP SEQUENCES
 Max 5 Jump Elements 1 must be an Axel-type jump or a waltz jump* All single jumps, including single Axel, allowed. Only 2 different double jumps may be attempted (limited to double Salchow, double toe loop and double loop) Double flip, double Lutz, double Axel, triple and quadruple jumps not allowed An Axel plus up to two different, allowed double jumps may be repeated once (but not more) as solo jumps or part of a jump sequence or combination Number of single jumps is not limited provided the maximum number of jump elements allowed is not exceeded Max 2 jump combinations or sequences Jump combinations limited to 2 jumps except that one three jump combination with a maximum of 2 double jumps and 1 single jump is allowed Jump sequence is any listed jump immediately followed by an Axel-type jump 	Max 2 Spins – Max Level 2 Spins must have different codes Minimum 3 revolutions Spins may change feet Spins may start with a flying entry • One spin MUST be a spin in ONE position • One spin MAY change positions If two one-position spins are performed, they must be executed in different basic positions.	 Max 1 Choreographic Sequence (pChSq) Consists of at least 2 different movements (spirals, spread eagles, unlisted jumps, etc) Steps and turns may be used to link the movements together. The pattern is NOT restricted, but the sequence MUST be clearly visible. Listed elements (jumps and spins) are not permitted in the pChSq





<u>EVENTS LISTED ON THIS PAGE ARE NOT ELIGIBLE FOR</u> <u>MICHIGAN COMPETE WITH US SERIES POINTS</u>

ADULT 1-6 FREE SKATE WITH MUSIC

General event parameters:

- The skating order of the required elements is optional.
- The elements are not restricted to the number of times element is executed, or length of glides, number of revolutions, etc. unless otherwise stated. Connecting moves and steps should be demonstrated throughout the program.
- To be skated on full ice
- The skater must demonstrate the required elements and may use, but is not required to use, any additional elements from previous (lower) levels.
- A 0.2 deduction will be taken for each required element MISSING and for those elements performed from a higher level.

Level	Time	Elements
A .114 A	1.10	Forward Marching
Adult 1	1:40 Max	Forward two-foot glide
	Wax	• Forward swizzle (4-6 in a row)
		Forward snowplow stop – two feet or one foot
	1.10	Forward skating across the width of the ice
Adult 2	1:40 Max	Forward one-foot glides
	IVIAX	Forward slalom
		Backward skating
		Backward swizzles, 4-6 in a row
Adult 3	1:40	Forward stroking using the blade properly
Adult 5	Max	 Forward half-swizzle pumps on the circle, 6 to 8 in a row, clockwise and counterclockwise
	Max	
		 Backward skating to a long two-foot glide Forward chasses on a circle, clockwise and counterclockwise
		 Forward chasses on a circle, clockwise and counterclockwise Backward snowplow stop, Right and Left
		 Forward outside edge on a circle, right and left
Adult 4	1:40	 Forward inside edge on a circle, right and left
	Max	 Forward crossovers, clockwise and counterclockwise
		 Backward one-foot glides, right and left
		 Hockey stop, both directions
		Backward outside edge on a circle, right and left
Adult 5	1:40	Backward inside edge on a circle, right and left
	Max	Backward crossovers, clockwise and counterclockwise
		Forward outside three-turn, right and left
		Beginning two-foot spin
		Forward stroking with crossover end patterns
Adult 6	1:40	Backward stroking with crossover end patterns
	Max	Forward inside three-turn, right and left
		• T-stop
		• Lunge
		Two-foot spin into one-foot spin (min 2 revs on 1 foot)





EVENTS LISTED ON THIS PAGE ARE NOT ELIGIBLE FOR MICHIGAN COMPETE WITH US SERIES POINTS

ADULT BEGINNER – BRONZE FREE SKATE PROGRAM WITH MUSIC

General event parameters:

- Skaters will skate to the music of their choice and vocal music is allowed
- To be skated on full ice
- The minimum number of required spin revolutions is indicated in parentheses following the spin description. Revolutions must be in position.

Level	Jumps	Spins	Step Sequences	Qualifications
Adult Beginner 1:40 Maximum	 Max. 4 jump elements Jumps limited to bunny hop, mazurka, ballet and Waltz jump Max 1 combination or sequence consisting of only the allowed listed jumps Max. 2 of any same jump 	Max. 2 spins • Two forward upright spins, no change of foot, no flying entry (Min. 3 revolutions)	Connecting moves and steps should be demonstrated throughout the program	Skaters may not have passed tests higher than U.S. Figure Skating Learn to Skate USA Free Skate 1
Adult High Beginner 1:40 Maximum	 Max 4 jump elements: Jumps limited to bunny hop, mazurka, ballet, stag, split, waltz, ½ loop, ½ flip, ½ Lutz, toe loop, salchow Max 1 combination or sequence consisting of only the allowed listed jumps Max. 2 of any same type jump. 	Max 2 spins: • Two upright spins, change of foot optional, no flying entry (Min. 3 revolutions)	Connecting moves and steps should be demonstrated throughout the program	Skaters may not have passed any U.S. Figure Skating Free Skate tests
Adult Pre- Bronze 1:40 Maximum	 Max 4 Jump Elements: Max 2 combinations or sequences 1 jump combination may contain 3 jumps, and the other may contain only 2 jumps Jump sequence is any listed jump immediately followed by an Axel-type jump Each jump may be repeated only once and only as part of a combination or sequence (maximum of 2 of any jump) Only single and half-revolution jumps are permitted No single Lutz, single Axel, double or triple jumps are permitted 	 Max 2 Spins: Max Level 1 Spins must be of different character (for definition, see U.S. Figure Skating rule 4103 E) No flying entry spins 2-foot spin permitted and considered of a different character 	Connecting steps throughout the program are required	Skaters may not have passed tests higher than U.S. Figure Skating Adult Pre-Bronze or Pre-Preliminary Free Skate
Adult Bronze 1:50 maximum	 Max 4 Jump Elements: Max 2 combinations or sequences [Jump sequence is any listed jump immediately followed by an Axel- type jump]. 1 combination/sequence may consist of three jumps, and the other may have only two jumps Each jump may be repeated only once, and only as part of a combination or sequence (maximum of 2 of any jump) All single jumps are permitted (except single Axel) No single Axel, double or triple jumps are permitted 	 Max 2 Spins: Max Level 1 Spins must be of different character (for definition, see U.S. Figure Skating rule 4103 (E)) Min 3 revs total if no change of foot Min 3 revs each foot if change of foot Min 2 revs in each position No flying spins are permitted 	Max 1 Sequence: 1 choreographic step sequence, fully utilizing at least ½ of the ice surface (may include moves in the field and spirals) Additional moves spiral and step sequences will not be counted as elements but will be counted as transi- tions and marked as	Skaters may not have passed tests higher than U.S. Figure Skating Adult Bronze or Preliminary Free Skate





<u>EVENTS LISTED ON THIS PAGE ARE NOT ELIGIBLE FOR MICHIGAN COMPETE WITH US SERIES</u> <u>POINTS</u>

Showcase Events

Skaters must enter at the same level as their free skate event or highest test level of skater's in the group ensemble or production number. If a free skate event is not being entered, skaters must enter at their current test level or one level higher.

Show costumes are permitted if they do not touch or drag on the ice. Costuming and make up for showcase programs should enhance the feeling created by the performance and reflect the meaning of the story or theme. Ornaments and hair accessories must be secure. No bobby pins, feathers, hair accessories or anything else that may fall to the ice and be hazardous to the skaters are allowed. (a 0.1 deduction will be taken). Props and scenery must be placed and removed by unaided singles andduet competitors within one minute on and off and by unaided ensemble contestants within two minutes for setup and two minutes for removal. A 0.1 deduction will be assessed by the referee against each judge's mark for every 10 seconds in excess of the time allowed for the performance, for handling props and scenery and for scenery assistance.

Performances will be judged from an entertainment standpoint for theatrical qualities. Technical skating skills and difficulty will not be rewarded as such; however, skating must be the major element of the performance and be of sufficient quality to sup- port the selected theatrical elements. Unintended falls, poorly executed skating elements and obvious loss of control will re- duce contestant's marks. Jump difficulty is not rewarded in showcase; therefore jumps, if choreographed, should be performed with style, flow and confidence. Theatrical elements evaluated will include energy, poise, acting, pantomime, eye contact, choreography, form/extension and the use of props and ice. The 6.0 judging system will be used. Deductions will be made for skaters including technical elements not permitted in the event description.

LEVEL	ELEMENTS	QUALIFICATIONS	LENGTH
BASIC 1-6	Elements only from Basic 1-6 curriculum	Must not have passed any higher than Basic 6level	Time: 1:00 max
ASPIRE 1 TO 4 / ADULT 1-6/ ADULT BEGINNER/ADULT HIGH BEGINNER	3 jump maximum. Half- rotation jumps only, plus the following full rotation jumps: Salchow and toe loop	May not have passed any official U.S. Figure Skating free skate or free dance tests	Time: 1:20 max
PRE-PRELIMINARY	No prescribed or restricted elements	Must have passed no higher than U.S. Figure Skating pre-preliminary or any free dance test	Time: 1:20 max
PRELIMINARY	No prescribed or restricted elements.	Must have passed no higher than U.S. Figure Skating preliminary free skate or adult bronzefree skate or free dance test; see National Showcase guidelines for more specific information regarding adults	Time: 1:30 max
ADULT PRE-BRONZE	No prescribed or restricted elements	Must have passed no higher than adult pre- bronze free skate test; see National Showcaseguidelines for more specific information regarding adults	Time: 1:40 max
MINI PRODUCTION ENSEMBLE [4 TO 8 SKATERS]/ PRODUCTION ENSEMBLE [9 OR MORE SKATERS]	No prescribed or restricted elements		Time: 3:00 max





<u>EVENTS LISTED ON THIS PAGE ARE NOT ELIGIBLE FOR</u> <u>MICHIGAN COMPETE WITH US SERIES POINTS</u>

Solo Pattern Dance

GENERAL EVENT PARAMETERS:

- · Levels are based upon the skaters' highest pattern dance test passed
- A solo pattern dance competition event will consist of the skater performing two solo pattern dances
- The patterns to be skated depend upon which quarter of the year the competition is held. The skater will perform the two pattern dances listed for his/her level, based upon the date of the competition. If the competition falls over two quarters (for example, June 30–July 2), the dance will be selected based on the start date of the competition listed in the announcement (in this example, the second quarter).
- Skaters will complete both dances at each level. Dances will be scheduled at the discretion of the chief referee for each competition and may be competed consecutively or with a break in-between pattern dance groupings.

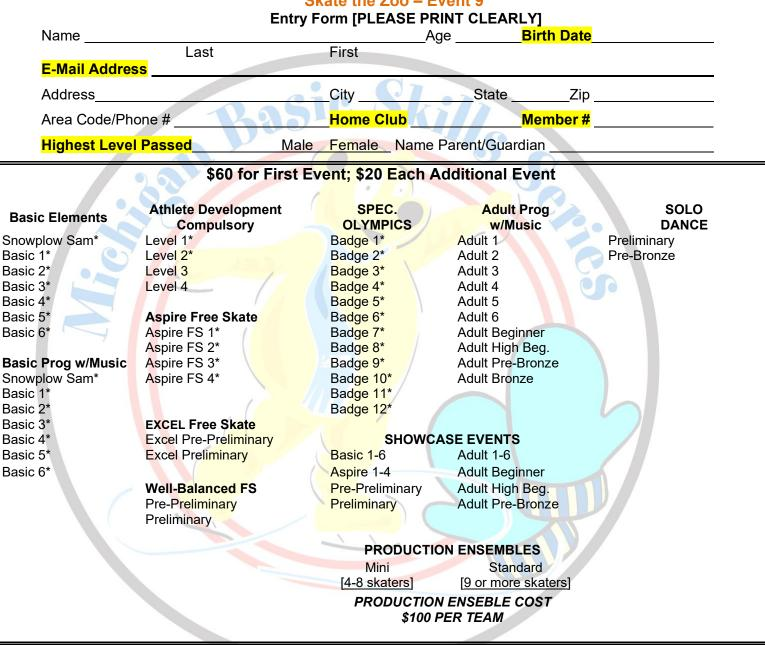
PRELIMINARY		PRE-BRONZE	
Dutch Waltz	January 1 to March 31	Swing Dance	January 1 to March 31
Canasta Tango		Cha-Cha	
Rhythm Blues	April 1 to June 30	Fiesta Tango	April 1 to June 30
Dutch Waltz	-	Swing Dance	-
Canasta Tango	July 1 to September 30	Cha-Cha	July 1 to September 30
Rhythm Blues		Fiesta Tango	
Rhythm Blues	October 1 to December 31	Swing Dance	October 1 to December 31
Dutch Waltz		Cha-Cha	



16



Skate the Zoo – Event 9



Events listed above with an * after them will be eligible for Michigan Compete with Us Series Points Entry Fees are not refundable after the entry deadline unless an event is cancelled. If you are not a U.S. Figure Skating member add \$15 to fee / enter through our Basic Skills Program

First Event	<u>\$</u>	Entries must be submitted online by July 11th
Additional Event	\$	_ If preferred - mail form and fees to GKSA by July 3 rd
Additional Event	\$	_ 5076 Sports Dr. Box 3 Kalamazoo, MI 49009
Additional Event	<u>\$</u>	Make check or money order payable to GKSA
Join USFSA	\$	Questions about registering?
TOTAL:	<u>\$</u>	CONTACT: miajawor@gmail.com
		17





APPROVAL CODE: 36197

Certification of Competitor

Competitor Name:

- The competitor is eligible to enter the events checked. It is agreed that the competitor and family hold the Greater Kalamazoo Skating Association AND Wings West harmless from all liability either during practice or the competition, from all liability for damages to or loss of property.
- 2. As a participant, or parent/guardian of a minor participant, in the Skate the Zoo/Basic Skills Series, I understand that the Skate the Zoo /Basic Skills Series, or its agents, may take photographs, video and/or film of my, my minor's and/or my family's involvement, participation, viewing or interaction at Skate the Zoo /Basic Skills Series scheduled ice time, activities, classes or events. I hereby authorize the taking and use of such photographs, video, film or likeness of myself, my minor child (or children), and/or my family in all forms and media and in all manners, including composite or other representations, for any lawful and legitimate Skate the Zoo Basic Skills Series series purpose, including dissemination and distribution of the same; and further waive any right to approve or object to any finished, modified or derivative product or media
- 3. I have read the Concussion Awareness Information located on www.sk8stuff.com and by signing below, I am agreeing to the terms and conditions.

Parent/Guardian Signature	Date
Club Officer/Program Director_	
Title	Date
COMPETITOR SIGNATURE _	Date
Registered on U.S.Figure Skating C If you are not registered, go to www the instruction for registration. COACHES WILL BE REQU	Print Name: Please print clearly <u>baches Registry for the current season?</u> Yes □ # usfigureskating.org , click on the Coaches Registration button and follow RED TO CHECK IN AT REGISTRATION AT EACH EVENT E-mail Address:
	Please print clearly

CHECKLIST [please be sure the following is included]:

____ Register, pay, and upload receipt of payment online by **July 11**th

OR

Mail out pages 17 & 18, check, and payment coupon by **July 3**rd (if you prefer to mail the registration out) Checked that events have been entered correctly





18